Presentation To

BERKS ALLIANCE

Berks Alliance & Greater Reading Chamber Alliance

"A Community Forum"



Preliminary Study-Summary:

Restoring Passenger Rail
Service to Berks County, PA

July 29, 2020

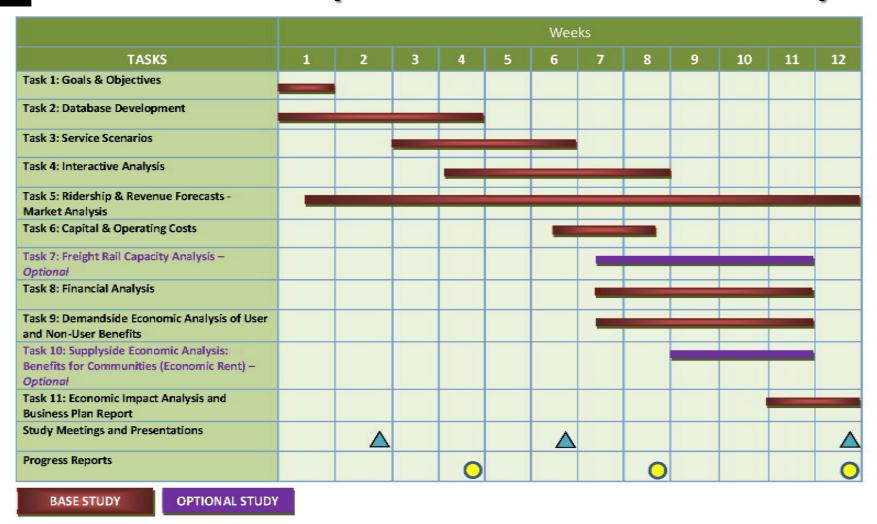


Presentation By



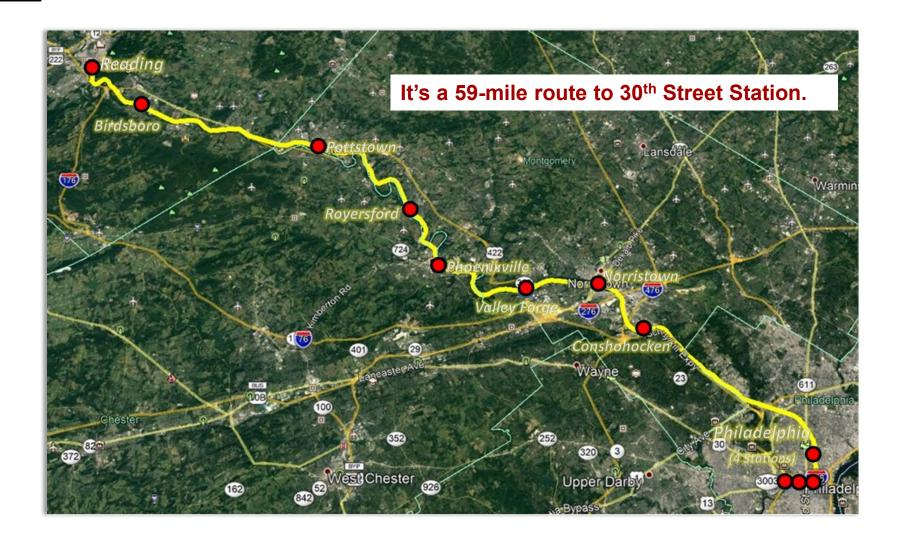
Transportation Economics & Management Systems, Inc.

STUDY TIMELINE (INCLUDING OPTIONAL TASKS)



This Concept Study has been completed on time and within budget.

RAIL CORRIDOR MAP AND STATIONS





TRAIN TECHNOLOGIES

A number of high-performance train technologies could be capable of running from Reading through Philadelphia's Center City Commuter tunnel and onto the Northeast Corridor.

Self-Propelled Electric or Diesel with **Battery** - Or -**Self-Propelled Hydrogen Fuel Cell**



Diesel with **Battery**



Electric Loco w/Diesel or Battery **Power Tender**



Diesel + Electric on Each End



79-MPH TILT TRAIN TO PHILADELPHIA WITH NEW YORK EXTENSION AT 125 MPH

- This run-through schedule is extended to New York is based on existing Keystone NEC timings east of Philadelphia.
- From Reading to Jefferson Station is about 23 minutes faster than the former 1981 schedule due to raising the speed limit to 79-mph with tilt.
- However, it skips the former stops at Birdsboro and Valley Forge Park.

	Miles	Time	
			_
Reading Franklin St	0	0:00	Dp
Pottstown	18	0:18	Ar
Royersford	26	0:27	Ar
Phoenixville	30	0:38	Ar
Norristown Trans Ctr	41	0:48	Ar
Temple Univ	56	1:06	Ar
Market East/Jefferson	58	1:11	Ar
Suburban	58	1:16	Ar
30th Street	59	1:22	Ar
Trenton, NJ	92	1:53	Ar
Newark, NJ	140	2:26	Ar
New York, NY	150	2:46	Ar

^{*} Schedule is based on 7" Cant Deficiency assumption

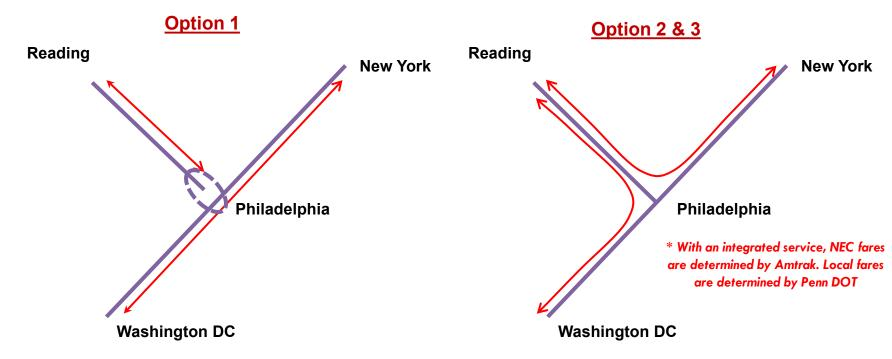
THREE OPTIONS ASSESSED FOR THE STUDY

Commuter Service with a Transfer - 15¢/mile

Riders could transfer to the NEC on their own at Philadelphia, but the Reading service would only get 15¢/mile for the feeder trip and would not receive any portion of NEC revenues

Integrated Intercity Service -20¢ or 28¢/mile*

With integrated ticketing, Reading service would receive (at a minimum) a mileage based pro rata share of NEC thru-ticketed revenues (28¢/mile or better.) Service and fare integration would also increase NEC connecting ridership



CAPACITY ANALYSIS

- A detailed Capacity Analysis of existing and future freight operations shows that with minimal infrastructure improvements, the existing double track is capable of accommodating the proposed Reading to Philadelphia passenger rail service.
- Today the NS system has 8 trains per day each way that could grow to 12 trains per day by 2045.
- The route can accommodate the additional passenger rail
 10 trains per day each way without any significant delay to NS trains.

SIMULATION VIDEO

NS COMPENSATION

NS will expect compensation for passenger use of its rail line. In part, this reflects the value of investments NS has already made, many of which would be of benefit to the proposed passenger service.

One Option is –

PennDOT could purchase one of the tracks from NS along with half the right-of-way, as has recently occurred in Michigan, Virginia and Ohio.

- Comparable costs for purchasing track range from \$0.54 up to \$2.33 million per mile. PennDOT has a Rail Transportation Assistance Program that can purchase track.
- We would expect the cost to fall within a \$22 to \$100 million range.
- The higher \$100 million up-front number has been assumed as a placeholder in the cost benefit ratio.

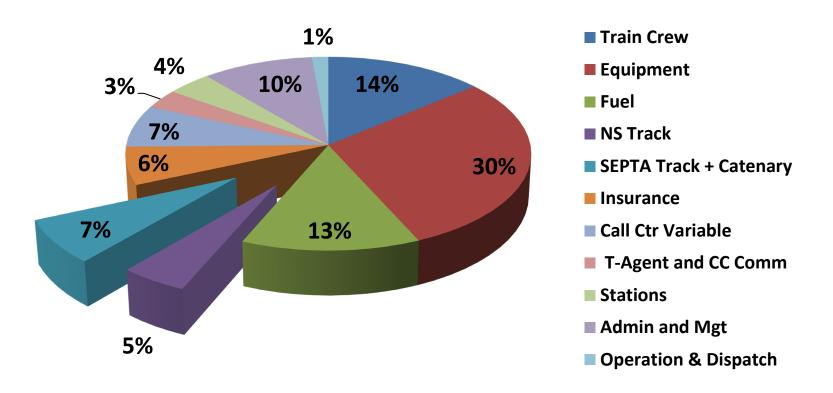
CAPITAL COST SUMMARY (\$2020)

Right-of- Way	Infrastructure	Equipment	TOTAL	\$/Mile* Overall
\$100	\$46	\$210	\$356	\$6.0

The route is 41 miles over NS and 18 miles over SEPTA.

- Overall costs are estimated as \$356 million:
 - Right-of-Way \$2.33 million per mile, a \$100 million placeholder for the cost for acquiring a non-exclusive access to use and share the right-ofway belonging to Norfolk Southers from Norristown to Reading.
 - Infrastructure \$46 million have been allocated for infrastructure capital including train maintenance base and servicing facility improvements, station platforms, grade crossing improvements and minor capacity upgrades.
 - Equipment \$35 million each for six trainsets or \$210 million total.

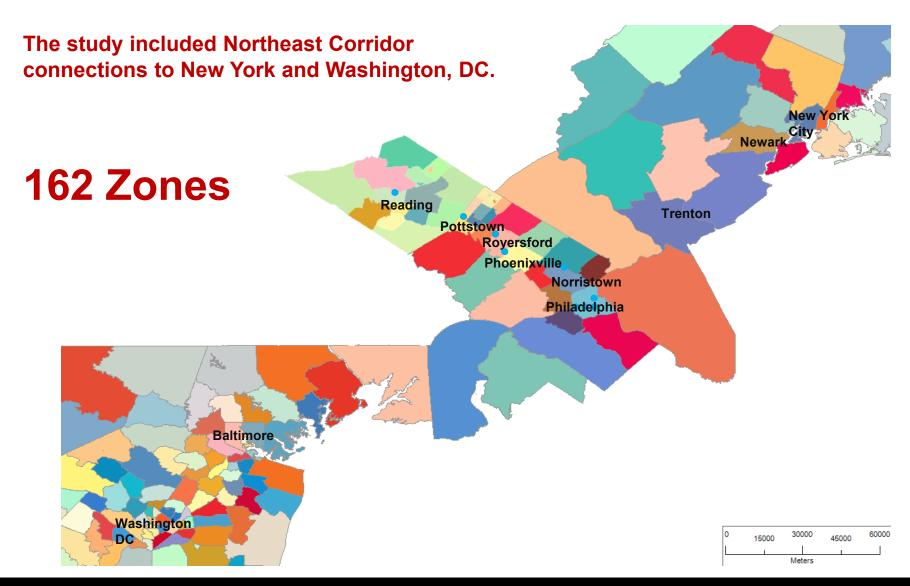
OPERATING COST RESULT



TOTAL ANNUAL COST \$20.2 MILLION

\$68.59 / TRAIN MILE; 42% OF WHICH IS FOR TRACK AND **EQUIPMENT MAINTENANCE**

PASSENGER RAIL CORRIDOR ZONES



Passenger Rail Corridor Socioeconomic **PROJECTION**

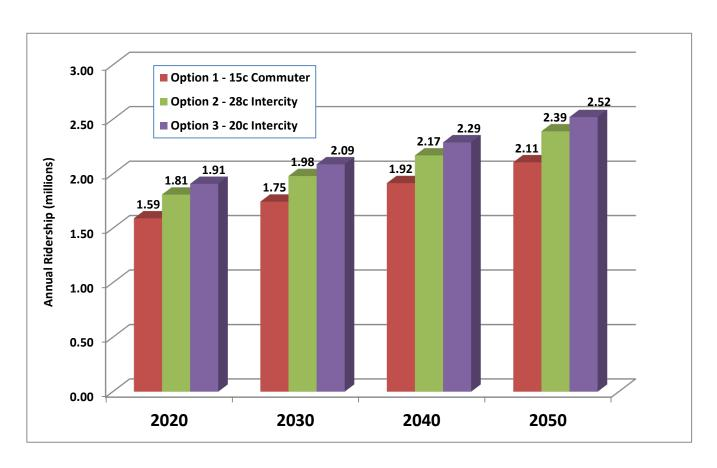
Reading-Philadelphia Corridor Only

	2020	2030	2050	Average Annual Growth Rate
Population	4,756,374	4,933,883	5,101,331	0.23%
Employment	3,001,997	3,305,147	3,804,989	0.79%
Per Capita Income (\$)	45,334	51,712	62,744	1.09%

Reading-Philadelphia Corridor and Northeast Corridor

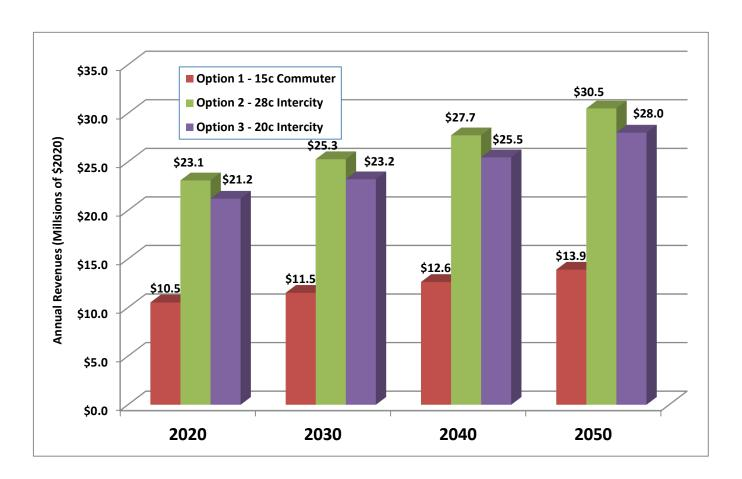
	2020	2030	2050	Average Annual Growth Rate
Population	31,514,046	33,228,464	35,777,734	0.42%
Employment	20,971,456	23,247,140	27,259,850	0.88%
Per Capita Income (\$)	52,413	58,729	69,622	0.95%

FORECASTED RIDERSHIP BY YEAR



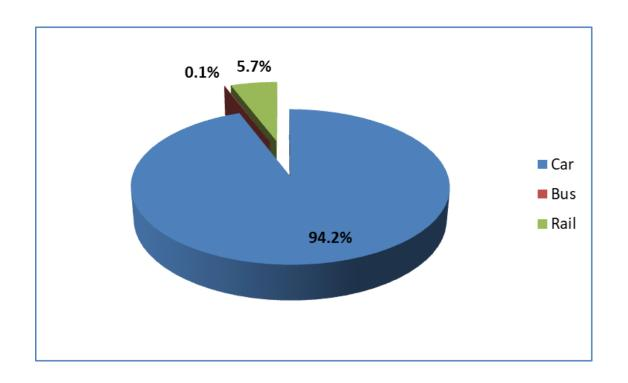
With integrated service, connecting trips through to the NEC are increased by single seat rides, integrated fare structure and through ticketing.

FORECASTED REVENUES BY YEAR



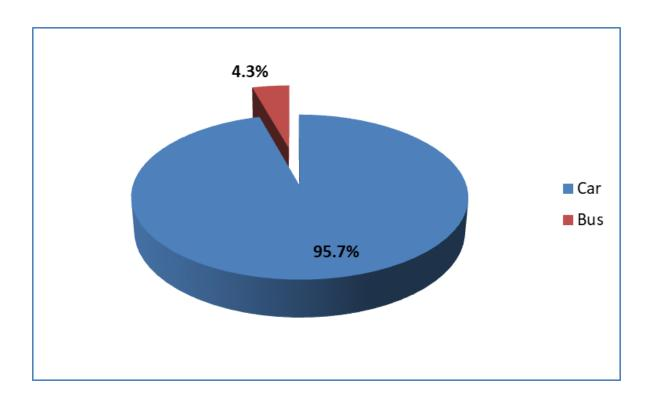
With integrated service, revenue from trips connecting through to the NEC is increased by single seat rides, integrated fare structure and through ticketing.

READING-PHILADELPHIA AND NORTHEAST CORRIDOR MODAL SPLIT FORECAST (2020)



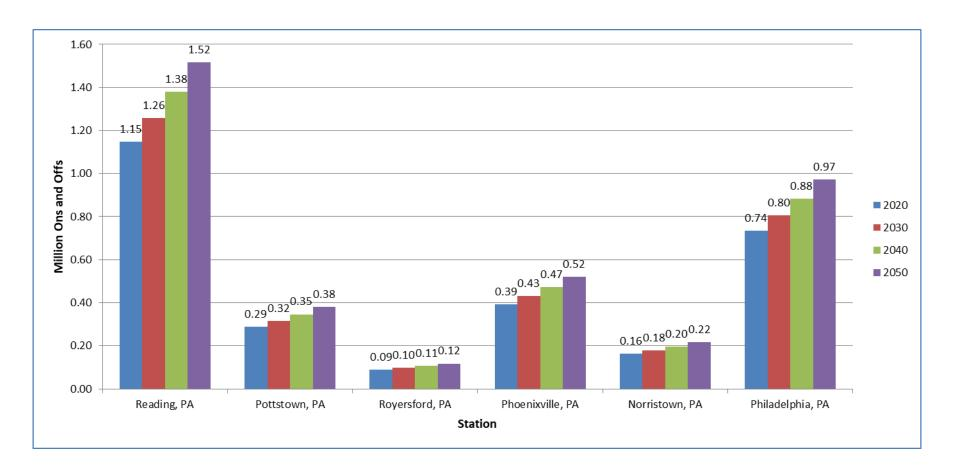
Rail achieves a 5-6% share of rail-eligible trips in the Reading to Philadelphia corridor.

READING-PHILADELPHIA AND NORTHEAST CORRIDOR **SOURCE OF RAIL TRIPS FORECAST (2020)**



Over 95% of rail trips would be diverted from auto.


READING-PHILADELPHIA AND NORTHEAST CORRIDOR STATION VOLUME FORECAST FOR 28¢/MILE





Preliminary Financial and Economic Analyses

RENTS™ WILL DETERMINE WHAT TECHNOLOGY AND ROUTES ARE FINANCIAL AND ECONOMICALLY FEASIBLE AND MEET FTA/FRA REQUIREMENTS



RENTS™ uses output from the **COMPASS™** and GOODS™ Demand Forecasting Systems to estimate the financial and economic benefits of a project:

- FINANCIAL RETURNS (Operating Ratio, NPV and IRR)
- ECONOMIC RETURN (Gross and Net Consumer Surplus, NPV, and Cost-Benefit Ratio), and
- **ECONOMIC RENT** (Community benefits, such as changes in household income, employment by sector, property values, and population) that result from infrastructure and technology improvements or timetable and fare modifications

Interest Rates for Cost Benefit Analysis

3% and 7% REAL as according to OMB Circular A-94:

"GUIDELINES AND DISCOUNT RATES

FOR BENEFIT-COST ANALYSIS OF FEDERAL PROGRAMS"

Inflation is currently running a little over 2% per year, so this requirement is equivalent to a nominal interest rate of 5% to 9% per year.

Moody's Seasoned AAA Corporate Bond Yield:

2.94% (nominal) in January 2020

Today, corporate bonds are offering about a 1-2% real return.

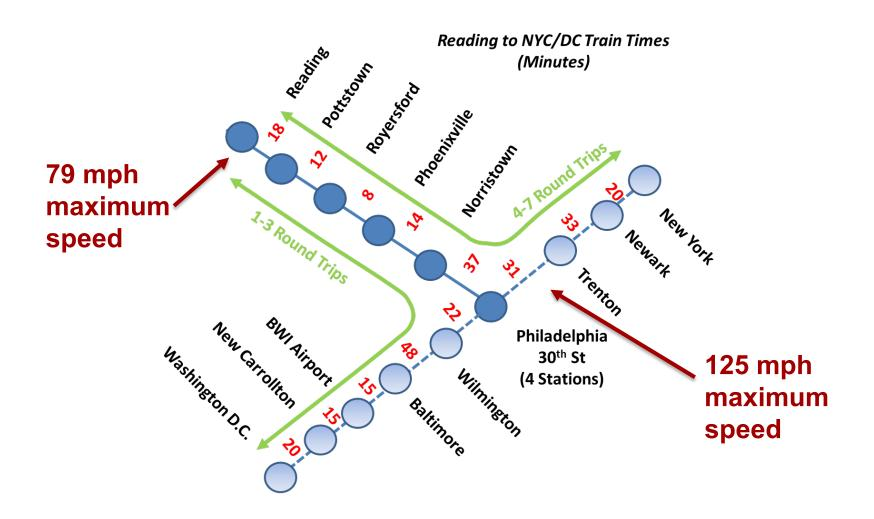
COST BENEFIT AND FINANCIAL ANALYSIS "INTEGRATED INTERCITY OPTION 3 W/20¢ YIELD"

Financial NPV: System breaks even on Year 1: Generates Positive Cash Flow from Operations after that

Economic NPV: Benefits exceed Costs over 25-Years at 7% Real Interest Rate: Economic Benefits are greater due to higher Highway Diversion at a 20 cent Fare.

	, , , ,	
Discount Rate	3.0%	7.0%
Revenues		
System Passenger Revenues	\$308.32	\$126.74
On Board Service Revenues	\$0.00	\$0.00
Total Revenues	\$308.32	\$126.74
On the		
Costs O&M Costs	\$293.33	\$121.05
Total Costs	\$293.33	\$121.05
Total Oosts	Ψ233.33	Ψ121.00
Net Cash Flow from Operations	\$14.99	\$5.68
Operating Ratio	1.05	1.05
Discount Rate	3.0%	7.0%
Benefits to Users		_
Users Consumer Surplus	\$585.12	\$239.28
Benefits to Public at Large		
Highway Congestion Delay Savings (million 2017\$)	\$256.97	\$104.84
Highway Reduced Emissions (million 2017\$)	\$141.12	\$57.58
Highway Safety Savings (million 2017\$)	\$11.81	\$37.36 \$4.82
Total Public at Large Benefits	\$409.90	\$167.23
Total Benefits	\$995.02	\$406.51
Costs		
Capital Cost	\$264.04	\$180.07
O&M Costs	\$293.33	\$121.05
Cyclic Mtn	\$7.83	\$2.63
Total Costs	\$565.20	\$303.75
Benefits Less Costs	\$429.82	\$102.76
Benefit/Cost Ratio	1.76	1.34

79 MPH/125 MPH PASSENGER RAIL NETWORK — PREFERRED OPTION



PROPERTY VALUE IMPROVEMENT BY STATION **COVERAGE AREA**

Station Name	Property Value Improvement 2025~2054 (million \$)
Reading, PA	265.9
Pottstown, PA	103.8
Royersford, PA	33.7
Phoenixville, PA	99.0
Norristown, PA	117.0
Philadelphia, PA	456.9
Total	1,076.3

The TOD for the five northern towns is over \$600 million.

SOCIOECONOMIC AND TRANSFER PAYMENTS **IMPROVEMENTS SUMMARY**

Economic Supply Side Items	Economic Supply Side Improvements		
Direct Socioeconomic Benefits			
Employment (2025~2054 man years)	28,573		
Income (2025~2054, million \$)	1,381.0		
Property Value (2025~2054, million \$)	1,076.3		
Transfer Payments (Tax Benefits)			
Federal Income Tax (2025~2054, million \$)	248.0		
Local Income Tax (2025~2054, million \$)	60.3		
Property Tax (2025~2054, million \$)	676.0		

The project will create over 28,000 person years of work and increase income by nearly \$1.4 billion.

CONCLUSIONS

- Strong case for developing the Reading to Philadelphia Corridor, with trains running into the Northeast Corridor to New York and Washington, DC.
- The system can operate without subsidy, with fares set at a very competitive level.
- Key issues are negotiation with NS and obtaining PennDOT and USDOT support.
- The economic development impact from direct and indirect jobs is very substantial. Over 28,000 person years of work.
- Property values and development are over \$1 billion.
- The expansion of the Federal, State and local tax base will pay for the project.

NEXT STEPS

- BluePrint Study: This study will provide the implementation plan for the process of establishing the passenger train service. This includes institutional and stakeholder negotiation and agreements, funding proposals and plans, and application for USDOT grants.
- Tier 1 EIS Study: This study should be paid for by USDOT. It is designed to obtain a Record of Decision (ROD) and environmental permits for the route. It is likely that in an existing right-of-way, the project will obtain a Finding of No Significant Impact (FONSI) or Categorical Exclusion (CE).

THANK YOU